MYC-AM335X CPU Module

- 800MHz TI AM335X Series ARM Cortex-A8 Processors
- 512MB (2*256MB) DDR3 SDRAM, 512MB Nand Flash
- On-board Gigabit Ethernet PHY
- Two 2.0mm pitch 60-pin Male Expansion Connectors
- One 2.0mm pitch 26-pin Interface and One 2.54mm pitch 10-pin Interface for Signal Extension
- Linux 3.2.0 and Android 4.2.2 and Windows Embedded CE 7 BSPs
- Supports -40 to +85 Celsius Extended Temperature Operation for Industrial Applications






Figure 1-1 MYC-AM335X Top-view

Figure 1-2 MYC-AM335X Bottom-view

Measuring only 70mm by 50mm, the MYC-AM335X is a highly-integrated low-cost ARM embedded SOM (System on Module) supporting 800MHz Sitara AM335x (AM3352, AM3354, AM3356, AM3357, AM3358 and AM3359) ARM Cortex-A8 processors from Texas Instruments (TI), featuring PowerVR™ SGX530 for 2D and 3D graphics acceleration as well as PRU/ICSS supporting real-time protocols such as EtherCAT, PROFINET, EtherNet/IP, PROFIBUS, Ethernet Powerlink, Sercos, and others.

The MYC-AM335X CPU Module has integrated the AM335x processor, 512MB DDR3 SDRAM, 512MB Nand Flash and Gigabit Ethernet PHY chip on board and can be served as the core of your embedded system. It has two 2.0mm pitch 60-pin male expansion connectors for interconnecting with your base board, thus providing an interface for the base board to carry most of the I/O signals to and from the CPU module. One 2.0mm pitch 26-pin interface and one 2.54mm pitch 10-pin interface are also designed with only reserved solder joints which have extended a few signals for some special purpose.

The MYC-AM335X CPU Module series have six models with different AM335x processors. They are sharing the same pin-out with software fully compatible. MYIR deliveries the MYC-AM3352 and MYC-AM3359 by default according to customer's specified model. Other four models are only available for mass quantity demand.

- MYC-AM3352 CPU Module for TI AM3352
- MYC-AM3354 CPU Module for TI AM3354
- MYC-AM3356 CPU Module for TI AM3356
- MYC-AM3357 CPU Module for TI AM3357
- MYC-AM3358 CPU Module for TI AM3358
- MYC-AM3359 CPU Module for TI AM3359

You can get to know the main differences of the six Sitara ARM Cortex-A8 processors from below image.

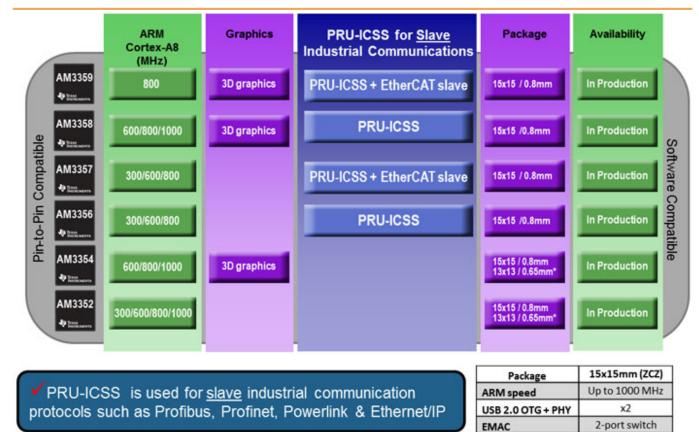


Figure 1-3 AM335x Devices Comparison

The MYC-AM335X is the core of the MYD-AM335X development board which is a full-featured evaluation platform for users developing applications with Linux, Android and WinCE. Many peripheral interfaces such as two serial ports, four USB Host ports, one USB OTG port, dual Gigabit Ethernet ports, one CAN, one RS485, one Micro SD, HDMI, LCD, Touch screen have been carried out by headers and connectors on the base board. It can work in harsh environment supporting -40 to +85 Celsius extended temperature operation and make it ideal for industrial embedded applications such as automotive, control systems, lighting, refining and processing.




Figure 1-4 MYD-AM335X Development Board

Hardware Specification

The <u>TI AM335x</u> microprocessors, based on the ARM Cortex-A8, operating at up to 1GHz, are enhanced with image, graphics processing, peripherals and industrial interface options such as EtherCAT and PROFIBUS. The device supports the following high-level operating systems (HLOSs) that are available free of charge from TI:

- Linux®
- Android[™]

The AM335x microprocessor contains these subsystems:

- Microprocessor unit (MPU) subsystem based on the ARM Cortex-A8 microprocessor.
- POWERVR SGX™ Graphics Accelerator subsystem for 3D graphics acceleration to support display and gaming effects.
- The Programmable Real-Time Unit and Industrial Communication Subsystem (PRU-ICSS) is separate from the ARM core, allowing independent operation and clocking for greater efficiency and flexibility. The PRU-ICSS enables additional peripheral interfaces and real-time protocols such as EtherCAT, PROFINET, EtherNet/IP, PROFIBUS, Ethernet Powerlink, Sercos, and others.

AM335x ARM Cortex™-A8 Processors						
Core Feature	AM3352	AM3354	AM3356	AM3357	AM3358	AM3359
Package	15x15mm, 0.8mm (ZCZ)					
CPU Speed (MHz)	300, 600, 800, 1000	600, 800,1000	300, 600,800	300, 600,800	600, 800,1000	800
Core Internal Memory	64KB SRAM shared w/ Data 32KB Cache, Programmable 32KB Cache					
On-chip L2 (KB)	256					
External Memory Interface	DDR2/DDR3/DDR3L/mDDR (LPDDR), 2x16-bit, NAND ECC					
Graphics	-	3D Graphics	3D Graphics - 3D Graphics			
OS Support		Linux, A	Android, RTOS, Wi	indows Embedded	l, no-OS	
Other Hardware Acceleration	Crypto Accelerator	Crypto Accelerator	2 PRU-ICSS Crypto Accelerator	2 PRU-ICSS Crypto Accelerator + EtherCAT slave support	2 PRU-ICSS Crypto Accelerator	2 PRU-ICSS Crypto Accelerator + EtherCAT slave support
10/100/1000 EMAC	2 port switch					
USB 2.0 OTG + PHY	2					
Serial Ports	6 UART, 2 SPI, 3 I2C, 2 McASP, 2 CAN, 8 Timers					
System	EDMA, WDT, RTC, 3 eQEP, 3 eCAP, JTAG, ADC (8ch)					
Parallel	3 MMC/SD/SDIO, GPIO					

Table 1-1 AM335x Devices Key Features

MYiR Make Your Idea Real

Mechanical Parameters

Dimensions: 70mm x 50mmPCB Layers: 6-layer designPower supply: +3.3V/0.8A

Working temperature: 0~70 Celsius (commercial grade) or -40~85 Celsius (industrial grade)

Note: Our products are delivered of commercial grade (0~70 Celsius) by default. Anyhow the MYD-AM335X boards

based on TI AM335x ARM Cortex-A8 processors can work for industrial applications working in harsh environment

with working temperature ranging from -40 Celsius to 85 Celsius. Please contact MYIR for price and availability of

products of industrial grade if you needed.

Processor

- TI AM3352, AM3354, AM3356, AM3357, AM3358, AM3359
 - 800-MHz ARM Cortex-A8 32-bit RISC MPU (Up to 1GHz)
 - NEON™ SIMD Coprocessor
 - 32KB/32KB of L1 Instruction/Data Cache with Single-Error Detection (parity)
 - 256KB of L2 Cache with Error Correcting Code (ECC)
 - SGX530 Graphics Engine
 - Programmable Real-Time Unit Subsystem

Memory

- 512MB DDR3 SDRAM
- 512MB Nand Flash

Peripherals and Signals Routed to Pins

- On-board Gigabit Ethernet PHY
- One power indicator (Red LED)
- One user LED (Green)
- Two 2.0mm pitch 60-pin expansion connectors can carry out interfaces below
 - 2 x USB2.0 OTG ports
 - 6 x Serial ports
 - 2 x I2C
 - 1 x SPI
 - 7 x ADC
 - 2 x PWM
 - 3 x SDIO
- One 2.0mm pitch 26-pin expansion interface
- One 2.54mm pitch 10-pin expansion interface

Signals Routed to Expansion Connectors

The MYC-AM335X CPU Module has two 2.0mm pitch 60-pin male expansion connectors (CN1 & CN2), one 2.0mm pitch 26-pin interface (CN3) and one 2.54mm pitch 10-pin interface (CN4) to allow extension of all the controller signals and ports to the base board through headers and connectors, thus exposing more features of the AM335x Cortex-A8 processor. Please refer to below table to know signals routed to the pins:

Function	IO Pin	CN1 Pin No.	CN1 Pin No.	IO Pin	Function
Power GND	DGND	1	2	+3V3	3V3 power
Power GND	DGND	3	4	+3V3	3V3 power
RTC power	VDD18_EXT_RTC	5	6	T18	USB1_VBUS
USB1_DRVVBUS	F15	7	8	P15	USB0_VBUS
USB0_DRVVBUS	F16	9	10	R18	USB1_DM
USB0_DM	N18	11	12	R17	USB1_DP
USB0_DP	N17	13	14	P16	USB0_ID
USB1_ID	P17	15	16	C17	I2C0_SDA
I2C0_SCL	C16	17	18	DGND	Power GND
MMC0_CLK	G17	19	20	G18	MMC0_CMD
MMC0_DAT0	G16	21	22	G15	MMC0_DAT1
MMC0_DAT2	F18	23	24	F17	MMC0_DAT3
GPIO3_21	A14	25	26	H18	UART5_TX
UART5_RX	H16	27	28	J15	UART2_TX
UART2_RX	H17	29	30	E17	UART4_TX
UART4_RX	E18	31	32	E16	UARTO_TX
UARTO_RX	E15	33	34	D15	UART1_TX
UART1_RX	D16	35	36	C18	UART3_TX
UART3_RX	C15	37	38	D18	DCAN0_TX
DCAN0_RX	D17	39	40	A17	eHRPWM0A
eHRPWM0B	B17	41	42	A16	I2C1_SCL
I2C1_SDA	B16	43	44	A13	SPI1_SCLK
SPI1_D0	B13	45	46	D12	SPI1_D1
SPI1_CS0	C12	47	48	D13	GPI03_20
nRESETIN_OUT	A10	49	50	B18	nNMI
Power GND	DGND	51	52	A8	AIN6
AIN5	B8	53	54	C8	AIN4
AIN3	A7	55	56	В7	AIN2
AIN1	C7	57	58	В6	AIN0
ADC Ground	GNDA_ADC	59	60	VDD_ADC	ADC power

Table 1-2 Pins of CN1 connector



Function	IO Pin	CN2 Pin No.	CN2 Pin No.	IO Pin	Function
MDIO_DATA	M17	1	2	M18	MDIO_CLK
RGMII2_RD0	V17	3	4	T16	RGMII2_RD1
RGMII2_RD2	U16	5	6	V16	RGMII2_RD3
RGMII2_RCLK	T15	7	8	U15	RGMII2_TCLK
RGMII2_TD0	V15	9	10	R14	RGMII2_TD1
RGMII2_TD2	T14	11	12	U14	RGMII2_TD3
RGMII2_RCTL	V14	13	14	R13	RGMII2_TCTL
Power GND	DGND	15	16	DGND	Power GND
MMC2_CLK	V12	17	18	T13	MMC2_CMD
MMC2_DAT3	U13	19	20	V13	MMC2_DAT2
MMC2_DAT1	R12	21	22	T12	MMC2_DAT0
MMC2_DAT7	U12	23	24	T11	MMC2_DAT6
MMC2_DAT5	T10	25	26	U10	MMC2_DAT4
Power GND	DGND	27	28	DGND	Power GND
LCD_AC_BIAS_EN	R6	29	30	R5	LCD_HSYNC
LCD_VSYNC	U5	31	32	V5	LCD_PCLK
LCD_DATA15	T5	33	34	V4	LCD_DATA14
LCD_DATA13	V3	35	36	V2	LCD_DATA12
LCD_DATA11	U4	37	38	U3	LCD_DATA10
LCD_DATA9	U2	39	40	U1	LCD_DATA8
LCD_DATA7	T4	41	42	Т3	LCD_DATA6
LCD_DATA5	T2	43	44	T1	LCD_DATA4
LCD_DATA3	R4	45	46	R3	LCD_DATA2
LCD_DATA1	R2	47	48	R1	LCD_DATA0
Power GND	DGND	49	50	DGND	Power GND
RGMII1_TRN3	RGMII1_TRN3	51	52	RGMII1_TRP3	RGMII1_TRP3
RGMII1_TRN2	RGMII1_TRN2	53	54	RGMII1_TRP2	RGMII1_TRP2
RGMII1_TRN1	RGMII1_TRN1	55	56	RGMII1_TRP1	RGMII1_TRP1
RGMII1_TRN0	RGMII1_TRN0	57	58	RGMII1_TRP0	RGMII1_TRP0
RGMII1_LED_LINK	RGMII1_LED_LINK	59	60	RGMII1_LED_ACT	RGMII1_LED_ACT

Table 1-3 Pins of CN2 Connector

Function	IO Pin	CN3 Pin	CN3 Pin	IO Pin	Function
3V3 Power	+3V3	1	2	DGND	Power GND
MMC1_CLK	U9	3	4	V9	MMC1_CMD
MMC1_DAT0	U7	5	6	V7	MMC1_DAT1
MMC1_DAT2	R8	7	8	Т8	MMC1_DAT3
MMC1_DAT4	U8	9	10	V8	MMC1_DAT5
MMC1_DAT6	R9	11	12	Т9	MMC1_DAT7
Power GND	DGND	13	14	U6	GPMC_WEN
GPMC_OEn_REn	T7	15	16	R7	GPMC_ADVn_ALE
GPMC_BEN0_CLE	Т6	17	18	T17	GPMC_WAIT0
GPMC_WPN	U17	19	20	MR	MR_INn
WAKEUP	C5	21	22	A15	XDMA_EVENT_INTR0
POWR_EN	POWR_EN	23	24	C6	PWR_HOLD_1.8V
Power GND	DGND	25	26	+3V3	3V3 Power

Table 1-4 Pins of CN3 Connector

Function	IO Pin	CN4 Pin No.	CN4 Pin No.	IO Pin	Function
3V3 power	+3V3	1	2	DGND	Power GND
JTAG_RTCK	JTAG_RTCK	3	4	B10	nTRST
TMS	C11	5	6	B11	TDI
TCK	A12	7	8	A11	TDO
EMU0	C14	9	10	B14	EMU1

Table 1-5 Pins of CN4 Connector

Function Block Diagram

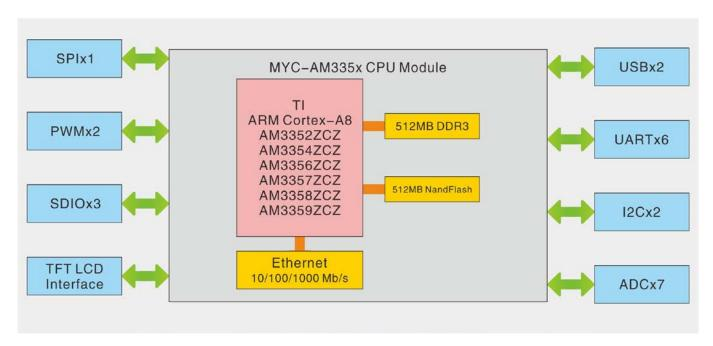


Figure 1-6 MYC-AM335X Function Block Diagram

Dimension Chart of MYC-SAMA5D3X

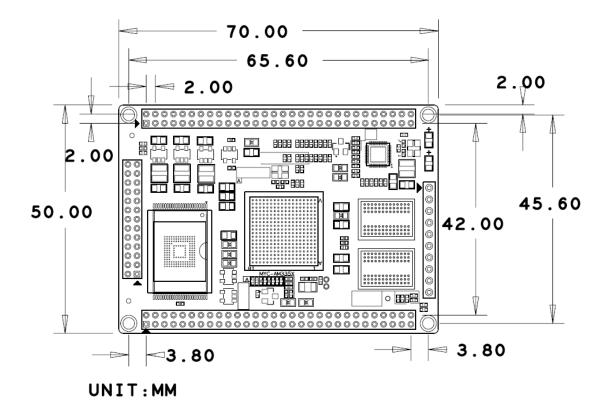


Figure 1-7 MYC-AM335X Dimension Chart

Software Features

MYIR's MYC-AM335X CPU module supports for Linux, Android and WinCE and is provided with software packages. Many peripheral drivers are in source code to help accelerate customers' designs with a stable and reliable hardware and software platform. The software features are summarized as below:

os	Item	Features	Description			
	Bootstrap	SPI	The primary bootstrap			
		u-boot	The secondary bootstrap			
	Kernel	Version	Linux 3.2.0			
Linux	Drivers	USB OTG, USB WiFi, Gigabit Ethernet, MMC/SD/TF, NandFlash, CAN, RS485, Audio, LC Controller (supports 4.3- and 7-inch LCD), RTC, HDMI, Touch driver, Button, UART, LED				
	File system	UBIFS	Provide image file			
	Bootstrap	Bootstrap	Used for u-boot			
	program	u-boot	The secondary bootstrap			
Android	Kernel	Version	Linux 3.2.0			
Anaroia	Drivers	USB OTG, Ethernet, SD, Audio, LCD Controller (supports 4.3- and 7-inch LCD), RTC, HDMI, Touch driver, Button				
	File system	Android 4.2.2 file system	Provide binary image file			
	Bootstrap	X-loader	The primary bootstrap			
	program	e-boot	The secondary bootstrap			
WinCE	Kernel	Version	Windows Embedded Compact 7			
WINCE	Drivers	USB OTG, Gigabit Ethernet, GPIO, MMC/SD/TF, NandFlash, I2C, SPI, MCASP, Audio, LCD Controller (supports 4.3- and 7-inch LCD), Touch driver, Backlight, Battery, RPU, UART, GPIO Keyboard, DMA, LED				
	File system	BINFS	Provide binary image file			

Table 1-6 Software Features of MYC-AM335X

Order Information

Product Item	Part No.	Packing List
MYC-AM3352 CPU Module	MYC-AM3352	> One MYC-AM335X CPU Module
MYC-AM3359 CPU Module	MYC-AM3359	One Product DVD(including user manual, datasheet, schematic in
MYD-AM3352 Development Board	MYD-AM3352	PDF format and software packages)
MYD-AM3359 Development Board	MYD-AM3359	Add-on Options
MY-LCD43TP 4.3-inch LCD Module	MY-LCD43TP	MYD-AM335X Development Board
MY-LCD70TP 7-inch LCD Module	MY-LCD70TP	MY-LCD43TP 4.3-inch LCD ModuleMY-LCD70TP 7-inch LCD Module

Remark:

- 1. MYIR offers MYC-AM3352 and MYC-AM3359 by default; other four models (MYC-AM3354, MYC-AM3356, MYC-AM3357 and MYC-AM3358) are only available for mass quantity demand.
- 2. For Price information, please contact MYIR.
- 3. Our products are delivered of commercial grade (0~70 Celsius) by default. Anyhow the MYC-AM335X boards based on TI AM335x ARM Cortex-A8 processors can work in harsh environment with working temperature ranging from -40 to 85 Celsius. Please contact us for price and availability of products of industrial grade if you needed.
- 4. We accept custom design based on the MYC-AM335X, whether reducing, adding or modifying the existing hardware according to customer's requirement.



MYIR Tech Limited

Room 1306, Wensheng Center, Wenjin Plaza, North Wenjin Road, Luohu District,

Shenzhen, China 518020 E-mail: sales@myirtech.com Phone: +86-755-22984836 Fax: +86-755-25532724

Website: http://www.myirtech.com