


MAKER-HAT-BASE HAT & GPIO Extension for Raspberry Pi 400

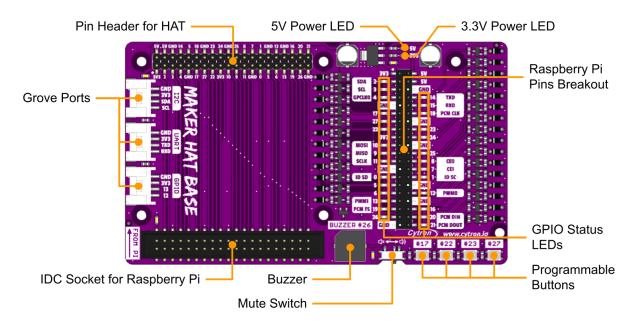


Datasheet

Rev 1.0 September 2021

Information in this publication regarding device applications and the like is intended through suggestion only and may be superseded by updates. It is your responsibility to ensure that your application meets with your specifications. No representation or warranty is given and no liability is assumed by Cytron Technologies Incorporated with respect to the accuracy or use of such information or infringement of patents or other intellectual property rights arising from such use or otherwise. Use of Cytron Technologies's products as critical components in life support system is not authorized except with express written approval by Cytron Technologies. No licenses are conveyed, implicitly or otherwise, under any intellectual property rights.

1. BOARD LAYOUT & FUNCTION

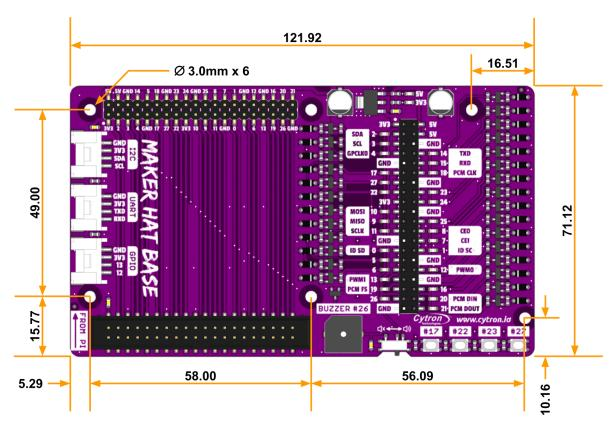


Function	Description			
Pin Header for HAT	Stack the Raspberry Pi HAT here.			
Grove Ports	Connect to Grove modules. Pinout is as follow: I2C Grove Port: SCL - GPIO3 SDA - GPIO2 UART Grove Port: RXD- GPIO15 TXD - GPIO14 GPIO Grove Port: GPIO12 GPIO13			
IDC Socket for Raspberry Pi	Connect to Raspberry Pi via 40-way ribbon cable.			
Buzzer	Programmable fixed tone buzzer (resonant frequency: 2700±300Hz). Connected to GPIO26 internally.			
Mute Switch	Used to mute the buzzer if GPIO26 is used for other purposes.			
Programmable Buttons	Active low push buttons. Connected to GPIO17, 22, 23 and 27 internally. Please enable the internal pull-up if you wish to use these buttons.			
GPIO Status LEDs	LED indicator for Raspberry Pi GPIO. Turn on when the GPIO state is high.			
Raspberry Pi Pins breakout	Breakout of the Raspberry Pi pins. Can be used with jumper cable to connect to other components.			
3.3V Power LED	LED indicator for 3.3V. Turn on when powered up.			
5V Power LED	LED indicator for 5V. Turn on when powered up.			

2. SPECIFICATIONS

No	Parameters		Min	Max	Unit
1	5V Supply		Supplied by Raspberry Pi		-
2	2 2W Commbe	Voltage	3.235	3.365	V
	3.3V Supply	Current	-	800	mA
3	GPIO Specification		Refer to Raspberry Pi		-

3. DIMENSION



All dimensions are in mm.

Prepared by:

Cytron Technologies Sdn Bhd

www.cytron.io

No. 1, Lorong Industri Impian 1, Taman Industri Impian, 14000 Bukit Mertajam, Penang, Malaysia.

> Tel: +604 - 548 0668 Fax: +604 - 548 0669

> > Email: support@cytron.io sales@cytron.io